

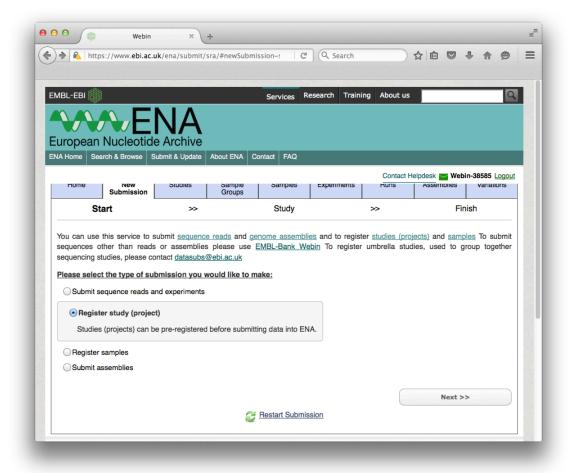
ENA Submission Guide



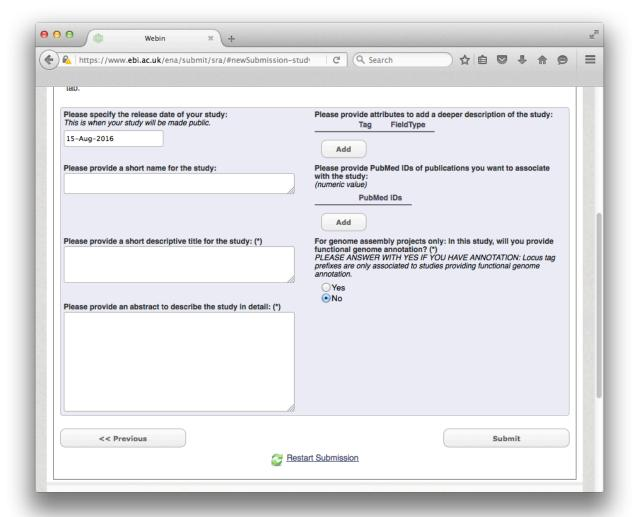


https://www.ebi.ac.uk/ena/submit/sra/#newSubmission-studyChoice-start

- Create a New Submission
- And RegisterStudy

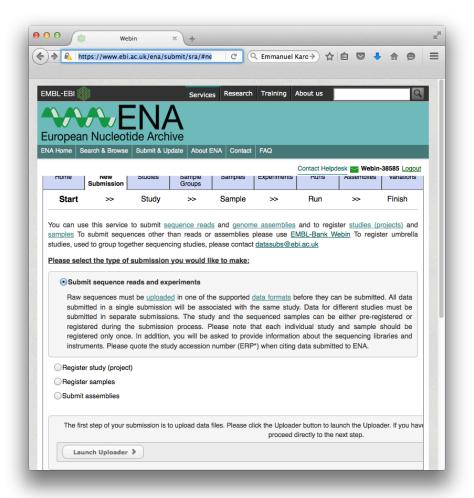


- Provide the project description and submit
- Then you will already have a study accession that you can add as reference to your manuscript



https://www.ebi.ac.uk/ena/submit/sra/#newSubmission-sequenceChoice-start

- Now Submit sequence reads ..
- Click Next
- Do not launch the uploader



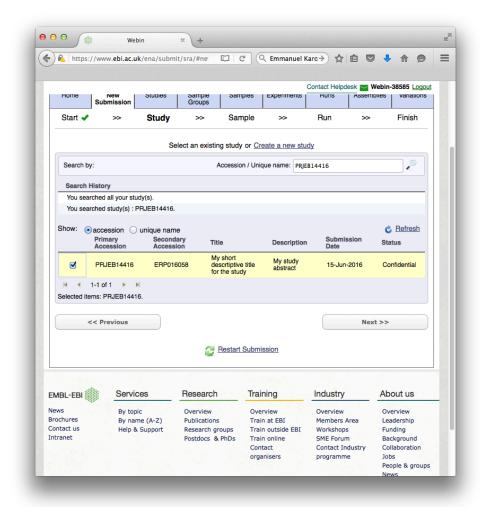
 Select the study to which you want to add the reads

University of Zurich

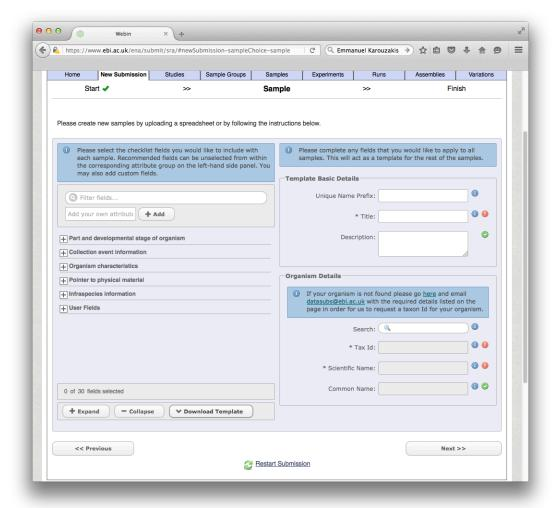
101

Click next

ETH zürich



 Download the Excel Template for the Samples





 Example for the minimum Excel template:

	Α	В	С	D	E	F	G
1	#checklist_ac	ERC000011					
2	#unique_name_prefix						
3	sample_alias	tax_id	scientific_na	common_na	sample_title	sample_desc	ription
4	#template	10090	Mus musculu	house mouse	Title		
5		10090	Mus musculu	house mouse	Title		
6							
7							
8							
9							
10							
11							
12							

- You can add additional columns if wanted
- Upload the spread sheet.

https://www.ebi.ac.uk/ena/submit/sra/#newSubmission-sequenceChoice-runExperiment

- Finally you can select the samples with the selection boxes
- Then you Download Spreadsheet
- In the downloaded template you can add the filenames of the fastq files and the MD5 sums
- Upload Spreadsheet
- Done

